

Natural beauty restored

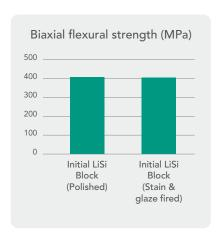
Initial LiSi Block: strength, precision and aesthetics in a fully crystallised block

Initial LiSi Block is a **fully crystallised lithium disilicate block** that delivers optimal physical properties without firing. This unique block features the proprietary **HDM** (High Density Micronisation) **technology for CAD/CAM dentistry** to deliver high wear resistance, smooth margins and aesthetic results. When used with the ONE SQIN technique - the paintable colour-and-form ceramic system - you can quickly and easily achieve more aesthetic results.

- √ Save time, as no crystallisation firing is required
- ✓ Durable aesthetics
- √ Seamless margins
- √ Natural opalescence
- ✓ An ideal base for the ONE SQIN technique

DENSITY · MATRIAL STREET, STATE OF THE STATE

HDM technology for CAD/CAM dentistry




In 2016, with LiSi Press, GC introduced the HDM (High Density Micronisation) technology. HDM uses equally dispersed lithium disilicate micro-crystals to fill the entire glass matrix rather than using traditional larger size crystals. The clinical efficiency of this technology has been proven after 5 years of clinical service¹.

To bring faster solutions for indirect restorations, GC has further developed the HDM technology for CAD/CAM dentistry by optimising the crystal size and glass matrix stiffness. Thanks to this new technology, good machinability, marginal integrity, polishability, and wear resistance are achieved at the same time.


Being fully crystallised before milling, high strength is present from the start, which makes additional firing not required.



Conventional lithium disilicate (IPS e.max CAD)



HDM technology for CAD/CAM

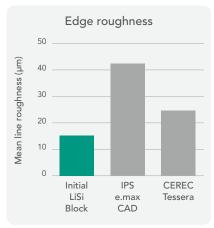


Smaller crystals for easy milling, high wear resistance and natural opalescence.

Improved glass matrix stiffness to reach high mechanical strength.



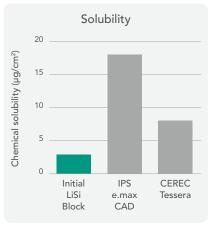
Durable aesthetics and smooth margins







Source: GC R&D, Japan, Data on file



Source: GC R&D, Japan, Data on file

Optimised acid and wear resistance to help preserve the aesthetics of your restorations over time. Excellent edge stability for smooth margins.

Accurate margins

Since Initial LiSi Block is already fully crystallised before milling, **smooth** and accurate margins are observed directly after milling. When fired after ceramic painting & glazing, this great marginal accuracy is maintained.



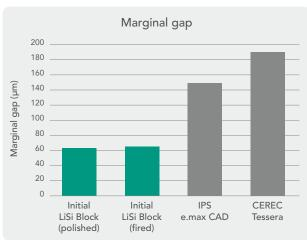
Initial LiSi Block



e.max CAD



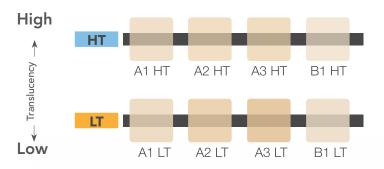
Courtesy of ZTM Stefan Roozen, Austria



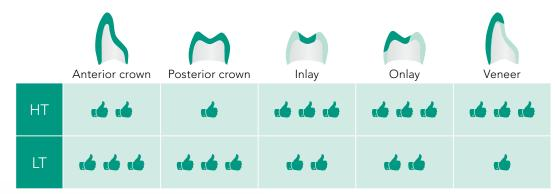
CAD lessera Courtesy of MDT Djemal Ibraimi, Switzerland

Source: GC R&D, Japan, Data on file

Colour line-up and indications



Choice of translucency in accordance with the indication







Natural opalescence

Initial LiSi Block is available in high translucency (HT) and low translucency (LT) and offers natural opalescence under any light.

Initial LiSi Block restoration under direct and indirect light.



Courtesy of Dr. Javier Tapia Guadix, Spain



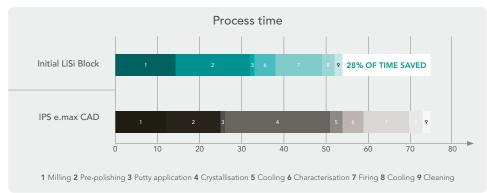
Choose your preferred finishing procedure

Initial LiSi Block offers reduced process time thanks to the obsolete crystallisation. This results in a time-saving process compared to conventional lithium disilicate CAD/CAM blocks. Superior gloss can be obtained in only a few minutes by polishing only.

Polishing technique



Courtesy of ZTM Carsten Fisher, Germany



Source: GC R&D, Japan, Data on file *Under testing conditions based on IFU.

Just Mill, Paint and Place

With GC Initial IQ ONE SQIN - the paintable colour-and-form ceramic system - you can quickly and easily achieve highly aesthetic results, comparable to conventionally layered restorations but with a significant time gain.

How does it work? You choose ...

Painting technique - For all your monolithic posterior work, Initial Lustre Pastes ONE, the unique 3D paintable ceramics from GC, bring fluorescence, unsurpassed vitality and a natural glaze ... just by painting.

Micro-layering technique - For sophisticated aesthetic cases in the anterior region, the Lustre Paste ONE and the SQIN ceramic are combined offering unique application and modelling properties that will facilitate surface texturing with self-glazing properties after ceramic firing.

Workflow



Courtesy of ZTM Stefan Roozen, Austria

Create colour, form and texture with Initial™ ONE SQIN





Function meets Aesthetics



«I'm totally excited about the natural opalescence and colour matching of the HT version of Initial LiSi Block.»

MDT Christian Hannker,
Germany













Courtesy of MDT Marco Muttone, Dr. Alessandro Iorio, Italy



«I love the opalescence of Initial LiSi Block and as a consequence thereof the colour stability and perfect matching.»

Dr. Christian Lampson, Germany

Cement recommendation

Adhesive luting is recommended for Initial LiSi Block. Both G-CEM ONE and G-CEM LinkForce from GC can be used for any type of indication using Initial LiSi Block.

Courtesy of MDT Christian Hannker & Dr. Christian Lampson, Germany

INDICATIONS		RECOMMENDATION		
		Dual-cure adhesive resin G-CEM LinkForce	Self-adhesive resin G-CEM ONE	Light-cure adhesive resin G-CEM Veneer
Veneers	4		With Adhesive Enhancing Primer	<2mm
Inlays/Onlays	P		With Adhesive Enhancing Primer	<2mm
Crowns				



Ordering information



Initial LiSi Block				
CEREC mandrel, size 14				
Ref.	Shade			
012919	A1 HT			
012920	A2 HT			
012921	A3 HT			
012922	B1 HT			
012923	A1 LT			
012924	A2 LT			
012925	A3 LT			
012926	B1 LT			

Related products





Initial IQ ONE SQIN
Paintable
colour-and-form
ceramic system

G-CEM ONE Self-adhesive resin cement



1. Cagidiaco EF, Sorrentino R, Pontoriero D, Ferrari M. 2020. A randomized controlled clinical trial on two types of lithium disilicate partial crowns. Am J Dent. 33(6):291-295. IPS e.max CAD and CEREC Tessera are not trademarks of GC.

G-CEM LinkForce™, G-CEM ONE™, G-CEM™ Veneer, Initial™ IQ Lustre Pastes ONE, Initial™ LiSi Press, Initial™ SQIN™ are trademarks of GC.

GC EUROPE N.V.

Head Office Researchpark Haasrode-Leuven 1240 Interleuvenlaan 33 B-3001 Leuven Tel. +32.16.74.10.00 Fax. +32.16.40.48.32 info.gce@gc.dental https://europe.gc.dental



